(25 lb. WLL)

PAN & TILT SPEAKER MOUNT

MULTIMOUNT®



PAN & TILT SPEAKER MOUNT

This design quickly and permanently attaches surround loudspeakers to auditorium walls and offers a full range of pan and tilt rotations.

This makes it easy to mount and aim surround speakers accurately in cinema applications.

Its extended support arm firmly anchors speakers even through deep sound panels and drapes (up to 2.5"/63.5 mm deep) and allows precise, no-drift rotational adjustments.

MultiMount-017's unique support arm acts as a convenient carrying handle during installation. Once the mount has been inserted into place, the mounting plate does the job of handling all the weight. This leaves the installer's hands free to complete the wiring and positioning process.

STANDARD FEATURES:

- Weather resistant for covered outdoor and indoor use
- Separate pan, tilt and clockwise rotations
- Infinite aiming and locking angles
- No "memory" or "drift"
- Accommodates speakers with 4 hole mounting patterns, including 2.00" x 4.25" and 2.75" x 5.00"

OPTIONAL ACCESSORIES:

- PoleStar™ PM-010 pole adapter
- Safety cables (many standard lengths)

SPECIFICATIONS:

Material: Steel Alloy
Finish: Powder Coat

Color: Black

WLL: 25 lbs. (11.4 Kg)

Design Factor: 10:1 ratio

Net WGT: 1.5 lbs. (.7 Kg) each Shipping WGT: 4 lbs. (1.8 Kg) per pair

Pack Count: 2 units/carton

PACKAGE CONTENTS:

2 pcs Wall mount plates

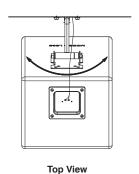
2 pcs Speaker adapter assemblies

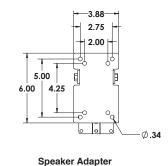
2 pcs Socket screw 1/4-20 X 1/2" long

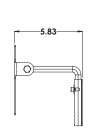
2 pcs Flat washer 1/4" diameter

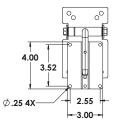
DIMENSIONS:











Support Arm

Wall Plate



Adaptive Technologies Group

Side View

1635 E. Burnett Street | Signal Hill, CA 90755 USA Ph: 562.424.1100 | Fax: 562.424.3520 www.adapttechgroup.com



WARNING: Mounting and/or suspension of audio and video equipment requires experienced professionals. Improperly installed loudspeakers can result in property damage, personal injury and/or liability to the installing contractor.